Stay away from hot things that can burn!


















What is Chief doing?


To find out, use the following legend to colour the drawing.

1 = white 2 = red

4 = yellow

3 = black

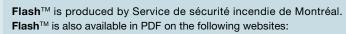
5 = <u>orange</u> 6 = grey



Join in with your whole family for The Great Evacuation! It's easy:

- Ask your parents to test your smoke alarms
- Draw up your evacuation plan
- Practice getting out of the house and getting to the meeting place

ville.montreal.gc.ca/sim/en



ville.montreal.qc.ca/sim/en/kids-section

Coordination and content: Service de sécurité incendie de Montréal

Educational consultants: Francine Boily and Sylvie Melsbach

Graphic design: Isabelle Toussaint

Illustrations: Roxane Fournier and Lise Monette

Editing and Proofreading: Communications and Media Relations, Service de sécurité incendie de Montréal

Printed in Canada (08-2016)



















2016-2017

First Cycle Elementary

Ages 6 to 8

rue story

My little brother Thomas is 4 years old.
When my Mom has to work, my Grandma
Gemma takes care of us. I like going over to
her place because she makes us food from
her old country. One night when Grandma
Gemma was babysitting us, we had an
adventure we're sure to remember!

Grandma Gemma was cooking our favourite snack in a frying pan on the stove: plantains fried in oil. Thomas and I were in the living room when the telephone rang. Grandma answered the phone and we heard her laughing.

Suddenly, the smoke alarm began to beep. I started to smell something burning. Thomas put his hands over his ears. He couldn't move and began to cry. I realized that he was very frightened and did not know what to do. But I knew what to do! We had practised an emergency fire drill at school with my class.

Without losing a second, I took my little brother's hand and we left the living room. Grandma came to us out of breath. There was smoke in the hallway. Remembering the exercise we did in class, I told them that "we have to crawl on our hands and knees". Quickly, we followed Grandma Gemma to the door. She pulled



the fire alarm for the building and everyone hurried outside. Then we all went to the meeting place at the neighbours and immediately called the firefighters.

When the fire was out, the firefighters came over to see us. They congratulated us for remaining calm and for remembering what to do in a fire. "You know! The smoke alarm probably saved your lives!" they said to Grandma Gemma. She told them that she had just recently installed a new one because the other one was too old. I didn't know that a smoke alarm could get old!

Wait til I tell my friends at school about my adventure. They'll never believe me! Maybe I'll write it down instead



Safety tips

- 1 Stay away from hot things that can burn!
- 2 Crawl low under smoke!
- 3 Recognize the sound of the smoke alarm and get out!

Change the battery

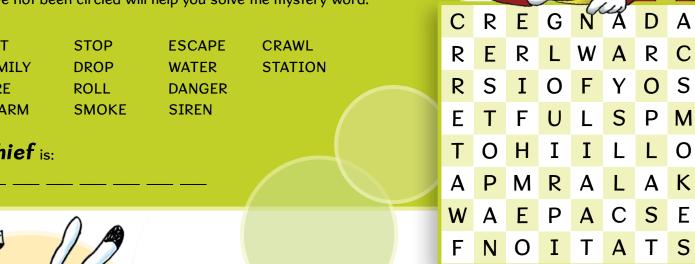
Help **Chief** change the smoke alarm battery. Use a different colouring pencil to trace each wire to the smoke alarm. Then write the corresponding number beside the smoke alarm.

Word search

Circle the letters of the words below. The letters that have not been circled will help you solve the mystery word.

ESCAPE **FAMILY** DROP WATER DANGER FIRE ROLL ALARM

Chief is:



Hot things! Fire! Fire!

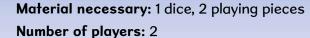
You'll find Chief's songs on the following web site:

• ville.montreal.qc.ca/sim/en/my-songs



00000





Place the playing pieces on "Start". Each player takes turns throwing the dice and moving ahead the number of spaces indicated on the dice.

To win: the first person to land on the final square with the exact roll of the dice wins the game.

How to play:

When you land on a square, determine if the image shows a safe or unsafe situation.

If the image shows an unsafe situation, find the corresponding picture that represents the safe situation and move your playing piece to that square.

















